ALL PARTICIPATING ORGANISATIONS IN THE STUDY ADDRESS THE GOALS WITH BELOW DISTRIBUTION





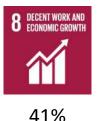






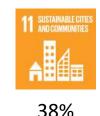


























39%

46%

16%

24%

22%

24%



#### Listed companies

53%



47%



40%



40%



33%



33%



33%



27%



27%



27%

40%

9 INDUSTRY, INNOVATION



20%



20%



13%



13%



13%



7%







### Municipal companies

42%



17%



8%



42%



17%



8%



25%



17%



8%



25%



17%



0%



25%



8%



0%



17%



8%







#### Co-operatives

53%



53%



42%



37%



37%



32%



32%



32%



26%



26%

37%



21%



21%



16%



16%



UMALITY



5%







#### Administrative authorities

46%



46%



38%



38%



31%



38%



31%



31%



31%



31%



31%



23%



23%



23%



15%



15%



15%







#### Non-listed companies

43%



36%



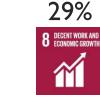
29%



29%

5 GENDER EQUALITY

**Q** 



29%



29%



21% 9 INDUSTRY, INNOVATION AND INFRASTRUCTURE



21%



14%



14%



14%



14%



7%



7%



7%







### State-owned companies

58%





26%



58%



42%



21%



53%



37%



11%



53%



37%



5%



53%



37%



5%



53%



32%





